

Completion Report FRM-144

Project Name: HHIPC00002 Petyale, Ileparratye & Adelaide Bore

Property Address: House 3, Adelaide Bore Homeland.



Completion Report



House 3, Adelaide Bore Homeland.

Service Provider	AEA NT PTY LTD	
	PO Box 519 Katherine NT 0851	
Contact numbers:	(08) 89722 211	
Luke Wilks - Senior Project Manager	(00) 03722 211	
Australian Business Number (ABN)	86 009 635 901	
Contractor Accreditation Limited (CAL) Registration Number	K-28-10183-07-24	
Asset No	House 3, Adelaide Bore Homeland.	
Contract No.	HHIPC00002	
Completion date	03/12/2024	

Table of Contents

1.	Proje	ct Summary	3
2.	Scop	e and Visual Confirmation of Works	4
2	.1	Kitchen & Living	4
2	.2	Bedroom	6
2	.3	Bathroom & Toilet Areas	8
2	4	Laundry & Exterior Areas	g

Completion Report

House 3. Adelaide Bore Homeland.



1. Project Summary

House 3, Adelaide Bore Homeland.

The Homelands Housing and Infrastructure Program (HHIP), managed through the Department of Territory Families, Housing and Communities (TFHC) is a program funded by the Australian Government of which is focused on improving the living conditions in Homelands to ensure residents have access to safe, secure and quality housing and infrastructure suitable to their needs.

AEA NT have completed the approved scope of works at House 3, Adelaide Bore Homeland delivering a quality final product which was handed back to the primary residents who now have improved access to the 9 Healthy Living Practices.

The construction works at House 3, Adelaide Bore Homeland commenced on 05/10/2024 and were completed on 03/12/2024 representing a eight (8) week works program.

House 3. Adelaide Bore Homeland.



2. Scope and Visual Confirmation of Works.


2.1 Kitchen & Living

Kitchen & Living Area

- Install 1 x new solid core doors including entrance locksets (keyed alike with other external doors), door saver plates, weather seals, and door stops
- Install 1 x new solid core door with passage lockset
- Service 3 x windows (1 in Kitchen; 2 in Living Area)
- Supply and install 3 x diamond grill security screens to windows
- Install curtain rod holders above 2 x living area windows only (holders only NO rods)
- Patch, prepare and paint all surfaces (walls, ceiling, door frames, doors, pantry shelves and window surrounds)
- Supply and install new double door steel mesh pantry cupboard
- Supply and install new stainless steel kitchen benches with stainless steel splash back
- Install new double bowl sink and flick mixer
- Grind concrete floor ready for covering
- Prepare, tile and grout floor surfaces
- Install new electrical components including stove and isolator, lights, light switches, ceiling fan, fan switch, power points, and smoke alarm.
- Paint touchups



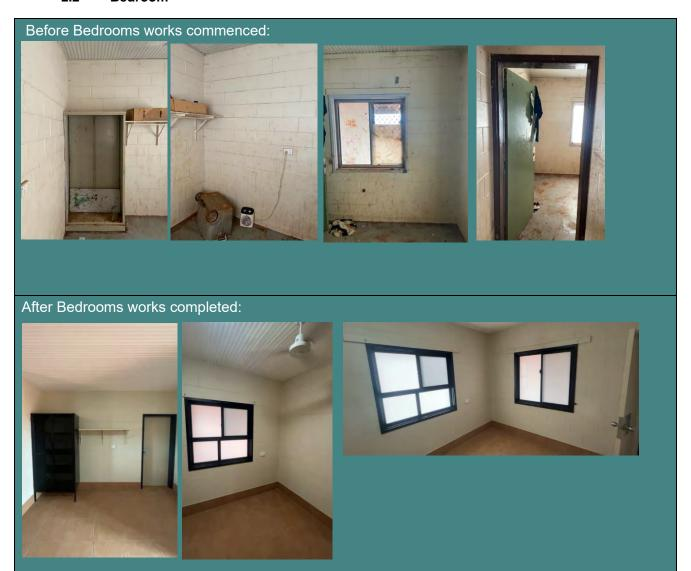




House 3. Adelaide Bore Homeland.



2.2 Bedroom



Bedroom 1

- Install 1 x new solid core door including privacy lockset and door stop
- Service existing window
- Supply and install 1 x diamond grill security screens to window
- Install curtain rod holders above window (holders only NO rods)
- Patch, prepare and paint all surfaces (walls, ceiling, door and window frames)
- Grind concrete floor ready for covering
- Prepare, tile and grout floor surfaces
- Supply and install new double door steel framed mesh cupboard
- Install new electrical components including light, light switch, ceiling fan, fan switch, power point
- Paint touchups

Bedroom 2

- Install 1 x new solid core door including privacy lockset and door stop
- Service existing window
- Supply and install 1 x diamond grill security screens to window
- Install curtain rod holders above window (holders only NO rods)
- Patch, prepare and paint all surfaces (walls, ceiling, door and window frames)
- Grind concrete floor ready for covering

Completion Report

House 3. Adelaide Bore Homeland.



- Prepare, tile and grout floor surfaces
- Supply and install new double door steel framed mesh cupboard
- Install new electrical components including light, light switch, ceiling fan, fan switch, power point
- Paint touchups

Bedroom 3

- Install 1 x new solid core door including privacy lockset and door stop
- Service existing window
- Supply and install 1 x diamond grill security screens to window
- Install curtain rod holders above window (holders only NO rods)
- Patch, prepare and paint all surfaces (walls, ceiling, door and window frames)
- Grind concrete floor ready for covering
- Prepare, tile and grout floor surfaces
- Supply and install new double door steel framed mesh cupboard
- Install new electrical components including light, light switch, ceiling fan, fan switch, power point
- Paint touchups

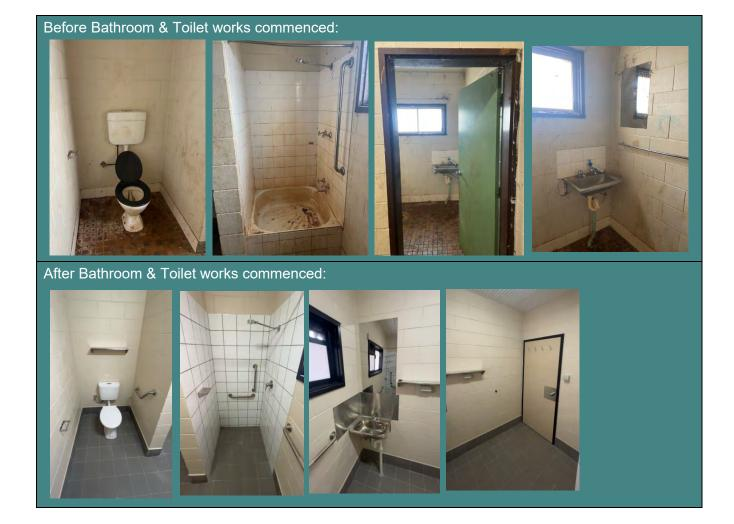
House 3. Adelaide Bore Homeland.



2.3 Bathroom & Toilet Areas

Bathroom/Toilet

- Strip out bathroom including removing shower hob/tray, wall and floor tiles
- Waterproof wet area walls and floor
- Prepare and lay screed bed with appropriate fall to floor waste
- · Tile and grout floors, walls and skirting as required
- Install 1 x new solid core door including privacy lockset and door stop
- Install 1 x new window with security screen to suit existing opening
- Patch, prepare and paint all surfaces (walls, ceiling, door and window frames)
- Supply and install new plumbing fittings and fixtures including stainless steel shower mixer, outlet, shower rose, waste grate, stainless steel mixer & hand basin with splash back and mirror, toilet pan, pan rubber, mini cistern cock and toilet roll holder
- Supply and install new fixtures including 2 x towel rail, 2 x disabled grab rails (1 in shower, 1 near toilet), stainless steel soap holder, 2 x stainless steel shelves, 1 x shaving cabinet and 4 x hooks to back of door
- Install new electrical components including light and switch
- Paint touchups



House 3. Adelaide Bore Homeland.



2.4 Laundry & Exterior Areas

Laundry

- Install 1 x new solid core door including entrance lockset (keyed alike with other external doors), door saver plate, weather seal, and door stop
- Patch, prepare and paint all surfaces (walls, ceiling and new door)
- · Remove existing tiles, then prepare, tile and grout floor
- Supply and install new laundry tub
- Service laundry taps
- Install new electrical components including light, switches, and power point
- Paint touchups


External Areas

- Service Solar Hot Water System
- Install 3 x ramps at front, rear and bathroom doorway access
- Replace old gas regulator with new pigtail gas line to bottle
- Install new wall bracket for 9kg gas bottle
- Prep and paint existing T-bar clothesline uprights and and re-string with stainless steel line and tensioner
- Rear verandah pressure clean; construct 900mm high nib walls with external sheet metal cladding, black slated sight screens above to approximately 1.8m high to one end of verandah (3000 x 3000 each), to provide fit for purpose private outdoor area with suitable protection from the elements ("Wind Breaks")
- Front verandah pressure clean; construct 900mm high nib walls with external sheet metal cladding, black slated sight screens above to approximately 1.8m high to one end of verandah (3000 x 3000 each), to provide fit for purpose private outdoor area with suitable protection from the elements ("Wind Breaks")
- Pressure clean, prepare and paint external wall surfaces, posts and frames
- Supply and install 2 x diamond grill security screen doors to front and rear access doors
- Provide 2 x concrete splash pads to suit existing outside garden taps
- Provide an 8m x 400mm concrete mowing strip along each end of house tying into existing slab
- Install new main water valve box with 600mm concrete surround
- Supply and install 6 x new vellow painted bollards around septic tank
- Supply and install new 3000L poly water tank on existing base, with first flush kit and timed push button bibcock tap
- Install new electrical components including lights, switches, power points, meter isolator, RCDs, and compliant switchboard









Completion Report