
Completion Report

Homelands Housing and Infrastructure Program



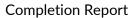
*HHIP00002 Mungkarta Housing and Infrastructure Upgrades

House No 31











BARKLY PLUMBING SERVICES

Project Summary	3
Scope of Works Overview	
Visual Progress	7
Approved Variations	
Attachments	12
Final Review and Acceptance	13

Service Provider	Barkly Plumbing Services	ABN	39 255 240 990
Contact Details	Mrs Sarah Curran Mob 0438 384 324 Email sarah@barklyplumbing.com.au	Contractor Accreditation Limited (CAL) Registration Number:	19414
Project Name	Mungkarta Homeland Housing Upgrade Program	Contract No.	MUNG00002
Homeland	Mungkarta	Community ID	244
Project Type	Housing upgrades	House #	31
Commencement Date	22/7/2024	Completion Date	19/11/2024



Completion Report

Project Summary

Include a brief summary of the deliverables on the project. Also include a photo of handover back to residents on completion of the project, if applicable.

the deliverables were focused on the essential repairs and reconstruction of House 31, with a priority iven to the 9 HLPs. Our aim is to provide sustainable, healthy, and safe living conditions. We have repaired and improved House 31 to address the critical needs of the occupants as you can selow.			



Scope of Works Overview

Homeland:	Mungkarta
House/Asset No:	31
Scoping Date:	29/4/24

Throughout the Dwelling

Posy resin broken tile throughout

Install new Tile tread and riser

Check solar repair/replace

Install new Wall paint indoor throughout

Install new Ceiling paint indoor throughout

Pest control Before

Pest control After

Removalist out

Removalist back in

Clean before construction

Cleaning after construction

Outdoor

Replace garden tap

Replace stairs

Install new 1200x1200 landing

Install new Dog proof fence where required

Import dirt to cover footing and clean 3m strip around the house

Remove all the trees

Replace Bird board where required

Test earth

Upgrade switch board to Standards

Install new splash pad for garden tap 600x600

Install new clothesline

Front Veranda

Install new Handrail

Install new Solid sheeting to handrail at 1200 high with 100 gaps at bottom

Install new Wind break with perforated colorbond

Install new gate

Replace lights

Replace light switch

Install New Fan (new)

Install new Switch (new)



Completion Report



Back Veranda

Install new Handrail

Install new Solid sheeting to handrail at 1200 high with 100mm gaps at bottom

Install new Wind break with perforated colorbond

Replace Light 1200 LED

Install new gate

Replace lights

Replace light switch

Install New Fan (new)

Install new Switch (new)

Kitchen

Install new SS bench

Install new Double bowl sink

Replace Tapware

Install new Plumbing

Install new Stainless-steel draws

Install new Stainless-steel shelves

Install new Stainless-steel Pantry

Move switch for oven to appropriate location

Install new tile splash back

Install new floor tile

Install new tile skirting

Replace all windows (standards)

Replace all doors

Replace all screens

Install new stove

Install new Smoke detectors if required/where required

Install new lights

Install new light switch

Install new Fan

Install new Fan Switch

Install new Curtain Rail

Install new GPOs

Living

Install new Stainless-steel Pantry/Power coated

Replace all windows (including 1 combination)

Replace all doors

Replace screen door

Install new Smoke detectors if required/where required

Install new lights

Install new light switch

Install new Fan

Install new Fan Switch



House 31 - Mungkarta

Completion Report

Install new Curtain Rail Install new GPO for A/C Install new GPOs

Corridor

Repair wall

New Booster switch

Bathroom

Replace all windows (DIPL standard wet area)

Install new lights

Install new light switch

Install new shower rail

Install new Curtain Rail

Install new toilet

Install new basin

Install new basin tapware

Install new Bath

Install new mixer

Install new soap Holder

Replace breech with mixer

Install new shower rose to correct height

Install new 600 Stainless Steel Shelves

Install new wall tiles

Install new floor tiles

Install new waterproofing

Outside toilet

Install new toilet complete

Install new lights

Install new light switch

Install new Flooring tiles

Outside trough

Remove outside trough

Cap plumbing and make good

Bedroom 1

Replace all windows (including 1 combination)

Replace all doors

Install new light switch

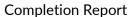
Install new Fan

Install new fan Switch

Install new Stainless-steel Pantry/Power coated

Install new Curtain Rail

Install new GPO for A/C





House 31 - Mungkarta

Install new GPOs

Bedroom 2

Replace all windows (including 1 combination)

Replace all doors

Install new lights

Install new light switch

Install new Fan

Install new Fan Switch

Install new Stainless-steel Pantry/Power coated

Install new Curtain Rail

Install new GPOs

Bedroom 3

Replace all windows (including 1 combination)

Replace all doors

Install new lights

Install new light switch

Install new Fan

Install new Fan Switch

Install new Stainless-steel Pantry/Power coated

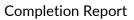
Install new Curtain Rail

Install new GPO for A/C

Install new GPOs

Visual Progress

Include before and after images of all areas that received upgrades. Delete/add areas as needed.







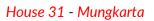















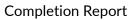
AFTER













House 31 - Mungkarta












HANDOVER REPORT

Project Details				
Name of Project	HHIP Mungkarta Housing Upgrade			
House #	31			
Contact Person	Corentin Gigot	Contact Number	0429 477 404	
Email	projects@barklyplumbing.com.au manager@barklyplumbing.com.au			
EDONT OF HOUSE IMAGE				



Doc Ref	Title	Issue Date	Revision Status	Next Revision Date
TWSFRM013 PROJECT REPORTING TEMPLATE		11/07/2024	VOR00	11/07/2025
NOTE: This document is deemed UNCONTROLLED when printed				