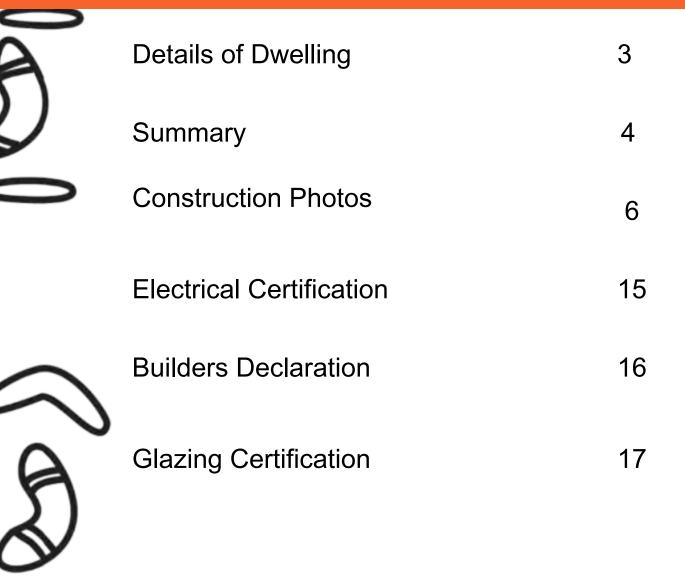




### COMPLETION REPORT PERR 003

YILLI RREUNG HOUSING ABORIGINAL CORPORATION ICN: 4241 | ABN: 48 983 249 337

## Contents



Prepared By: John Adams Alicia Briston



# Summary

The house is a 2-bedroom, 1 bathroom with a kitchen, dining that has an eclosed veranda with an internal laundry

Before renovations commenced, an initial clean of the building was required. This included all walls, ceilings, windows and a gurney of the roof. All walls and ceilings were washed and prepped with Sugar Soap and holes were patched. Removal of the existing kitchen as a new kitchen was installed which included a new gas stove. Any rubbish was removed to the waste centre before commencement.

#### The Renovation of the property included:

- Cleaning of the whole property walls ceilings windows and roof
- · Painting of the whole property
- Electricals replace all GPO
- Replace damaged electrical wiring
- · Replace 6 ceiling fans and controls
- Replace 12 GPO's
- Replace 8 led light patterns
- Replace all light switches
- Ensure the property was a safe environment for renovations and reconnect at completion of renovation
- Supply a Compliance Certificate completion



- New tiles were installed in the bedrooms and enclosed veranda
- New kitchen and cupboards
- Install new gas stove and oven
- Replace all external doors including handles and locks
- Install 2 flyscreen doors
- Replace all internal doors and handles
- Replace louvre windows in enclosed veranda







#### **Kitchen**

- Install new kitchen including pantry
- Electricals new lights, ceiling fan, smoke alarm and power points
- Painted all doors and, walls and ceiling
- Washed and repaired walls and ceilings for painting
- Repaired ceiling cornice for painting
- Replaced all doors
- Fixed and cleaned all windows
- Replaced all flyscreens

#### **Old Kitchen and Dining Area**













### **Dining Area**


**New Kitchen** 

Living Room

#### Bathroom

- Clean and prep for painting
- · Paint all walls and ceiling
- Clean and repair windows
- Install new flyscreens
- Install new tap ware and shower head
- Replace door and handle
- Check for any water leaks

#### **Bathroom Completion**



#### Laundry

- Clean and prep walls and ceiling for painting
- Paint ceiling, walls and door
- Install new door and handle
- Install new shelf
- Replace window gallery
- Replace flyscreens
- Check for any water leaks



Before



After

#### **Enclosed Veranda**

- Clean and prep walls for painting
- Paint walls and ceiling
- Relocate electrical box
- Seal floor with cement sheeting to enable tiling
- Block off under floor to bedrooms to secure against vermin before tiling
- Tile the whole floor including skirtings
- Line the ceiling with ceiling battens and install electrical before painting
- Remove existing windows and frames and install new windows and frames
- Repair outside of wall under windows
- Line the walls to enable painting
- Replace doors
- Install flyscreen door
- Cement under bottom outside steps for safety



Before





#### 2 Bedrooms

- Clean and prep walls and ceiling for painting
- Paint all walls, ceiling and new doors
- Install new doors and handles
- Install new robes
- Lay new floor tiles and skirtings
- Install new flyscreens
- · Clean and repair all windows
- Install all new fans and GPO's
- New lights

#### Before





#### After



**New Tiles** 



#### **New Wardrobes**









#### YILLI RREUNG HOUSING ABORIGINAL CORPORATION

ICN: 4241 ABN: 48 983 249 337 Contractor ID: YIL001 23 Callanan Road YARRAWONGA NT 0830 PO Box 347 PALMERSTON NT 0831 PHONE: 08 8935 0100 EMAIL: info@yillihousing.com.au WEB: www.yillihousing.com.au